

## UTS Pharmacy Barometer

Annual Barometer Nov 2022 Interim Barometer May 2023



#### What is the UTS Community Pharmacy Barometer?

- UTS Pharmacy developed the Community Pharmacy Barometer in response to industry challenges and perceived gaps in knowledge about the impact of policy and practice changes on community pharmacy businesses and professional practice
- Pharmacy Barometer report is compiled and released annually
- A series of standard questions asked each survey to examine the change in confidence and behaviours over time
- Supplemented by questions on the "issue of the day"
- Created by UTS Pharmacy in conjunction with IQVIA and the UTS Pharmacy Expert Panel, sponsored by the Commonwealth Bank



Prof Kylie Williams



Dr Victoria Garcia Cardenas



Mr John Montgomery



Mr Warwick Plunkett



Mr John Bell



Prof Charlie Benrimoj



Ms Belinda Hegarty

#### Methodology

- Barometer questions were designed to assess the confidence of pharmacists in their business in the short term (1 year) and the medium term (3 years)
- 2022 was the 11<sup>th</sup> year of data collection and the 12<sup>th</sup> wave
- Data was collected from on the IQVIA online pharmacist panel:
  - in Nov 2022 from 360 pharmacists
  - in May 2023 from 216 decision makers only subset of 2022 cohort (owners and managers)



#### November 2022 & Interim May 2023 Survey

#### Standard Topics

- Confidence
- Value of pharmacy
- Roles and remuneration
- Biosimilar medications

#### Additional Topics

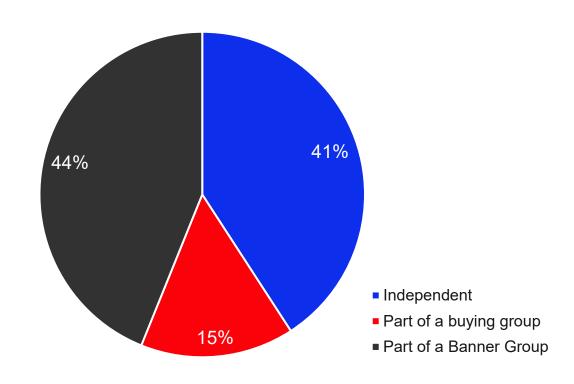
- Community pharmacy staff
- Expansion of pharmacists' scope of practice
- Impact of 60-day dispensing policy



#### Pharmacist role in the pharmacy

# 12% 50% Employed Pharmacist Owner/Owner manager Pharmacy manager/ Pharmacist-in-charge

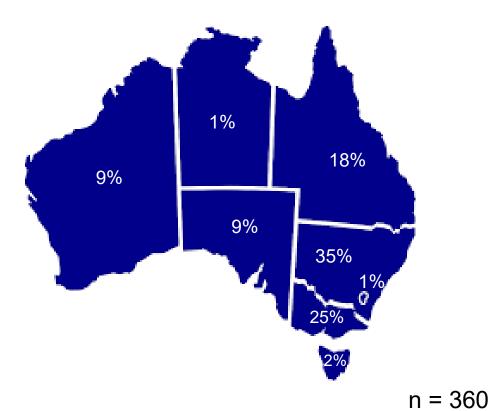
#### Type of Pharmacy



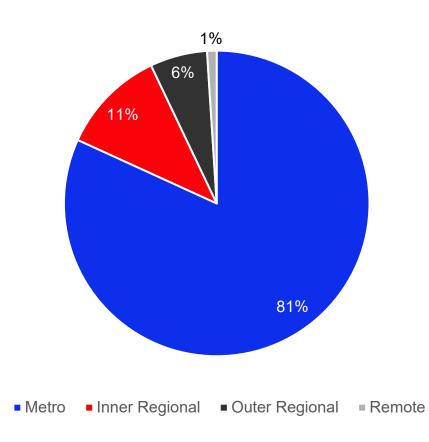
n = 360



#### Pharmacist distribution



#### **Pharmacy location**

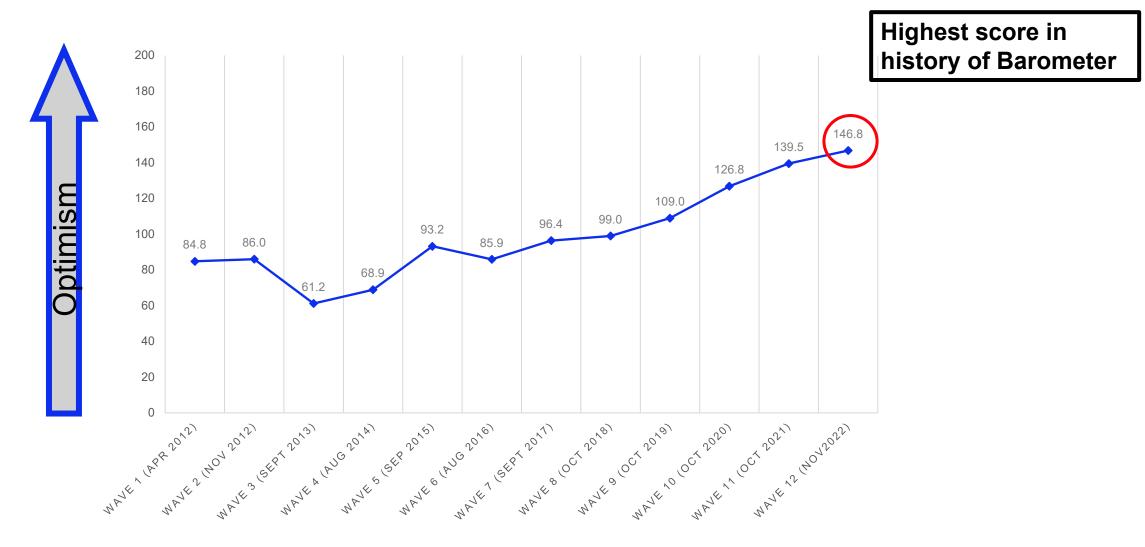


### UTS Community Pharmacy Barometer Nov 2022

Interim Barometer May 2023

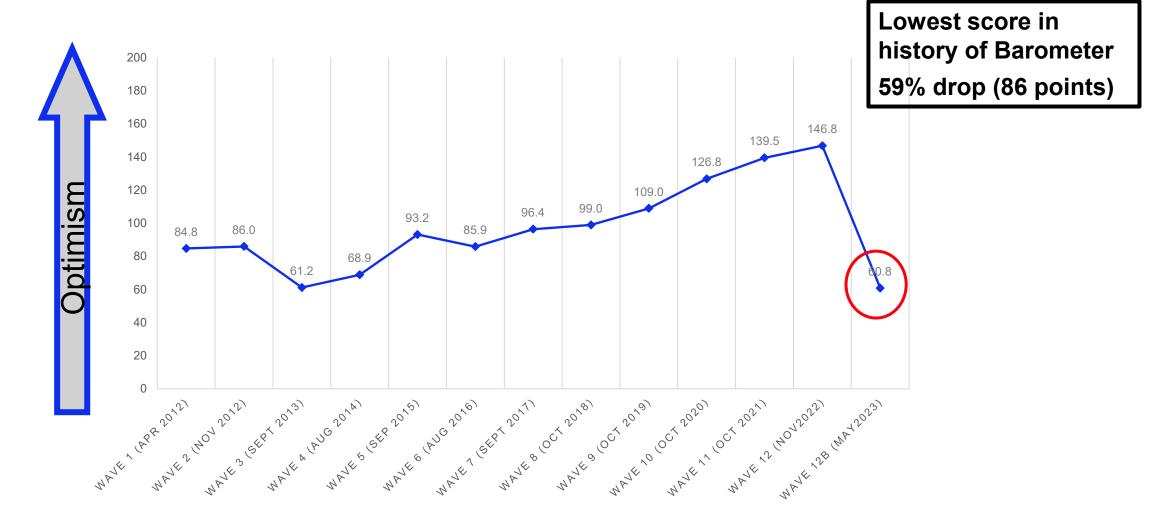


#### Community pharmacy barometer index - Nov 2022



For the calculation of the Barometer index, only those who answered all three Barometer questions were included (N Barometer Index Wave 12 = 284)

#### Community pharmacy barometer index – May 2023



For the calculation of the Barometer index, only those who answered all three Barometer questions were included (N Barometer Index Wave 12B = 216)



#### Pharmacy expected value change in the next year

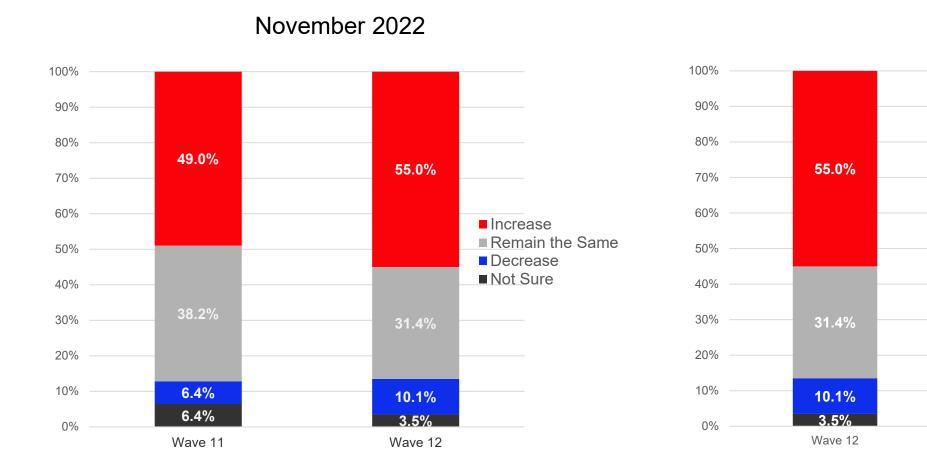
70% of pharmacies are expecting the value of their pharmacy will decrease

Increase

Decrease

■ Not Sure

■ Remain the Same



May 2023

9.7%

16.2%

71.8%

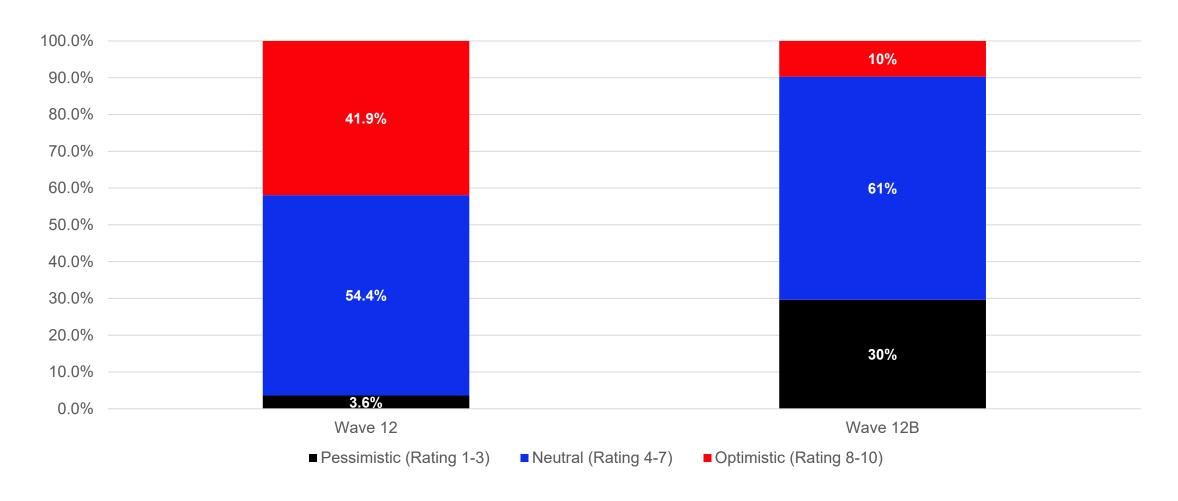
2 3%

Wave 12B

Only calculated for decision makers (N Wave 11=296, N Wave 12=318, N Wave 12B=216)



#### Confidence in future viability of community-based pharmacy – Nov 22 and May 23



Asked to all pharmacists (Wave 12 = 360, Wave12B = 216)

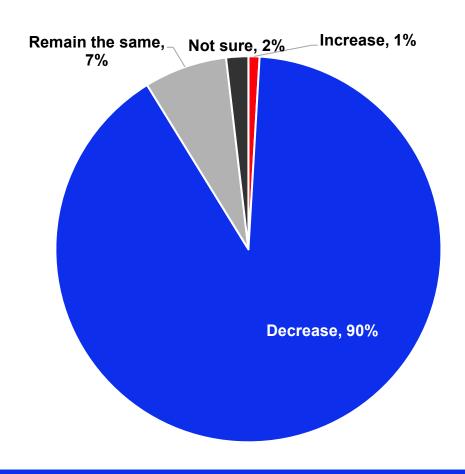


# Impact of 60 day dispensing



#### Impact on net profits

How will net profits be impacted?



How much will the value of your pharmacy change?

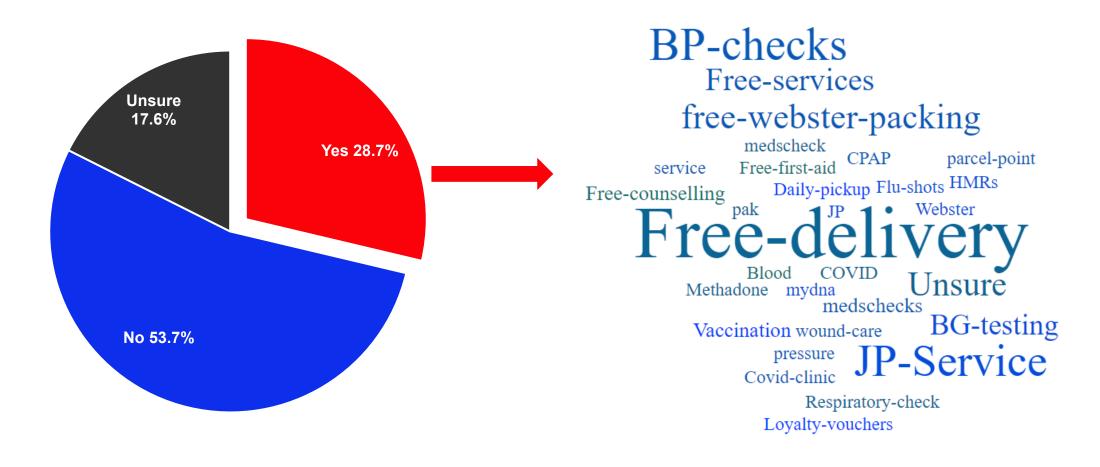
	Increase (n=2)	Decrease (n=195)
Average	12.5%	33.1%
Max	20.0%	-1.0%
min	2.0%	-500.0%

#### What strategies are you considering as a result of 60-day dispensing?

26.9% 29.6% Reducing the number of pharmacists employed ■Unsure ■No ■Yes 43.5% 4 16.7% 21.3% Reducing the number of pharmacy assistants employed 62.0% Decreasing the number of professional services offered by the 53.7% pharmacy 28.7% Increasing the number of professional services offered by the 18.1% 31.5% pharmacy 50.5% 10.6% Charging for professional services currently offered for free 79.2% Reducing the pharmacy opening hours 35.2% 48.1% 23.1% Increasing the product range in the pharmacy 52.3% 24.5% 19.3% Other, please specify 5.3% 75.4% 10% 30% 40% 50% 90% 20% 60% 80%



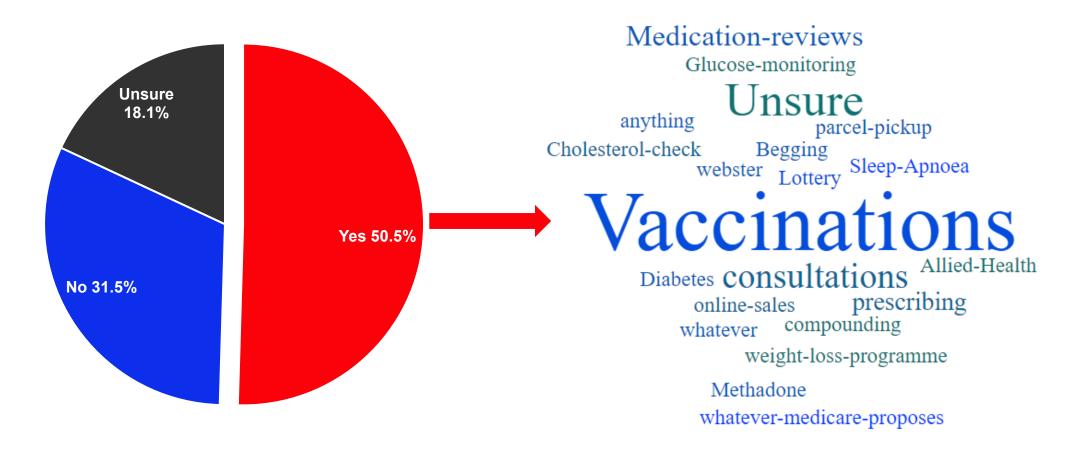
#### Which services are you considering removing?



Asked to decision makers only (n=92 responses specifying services)



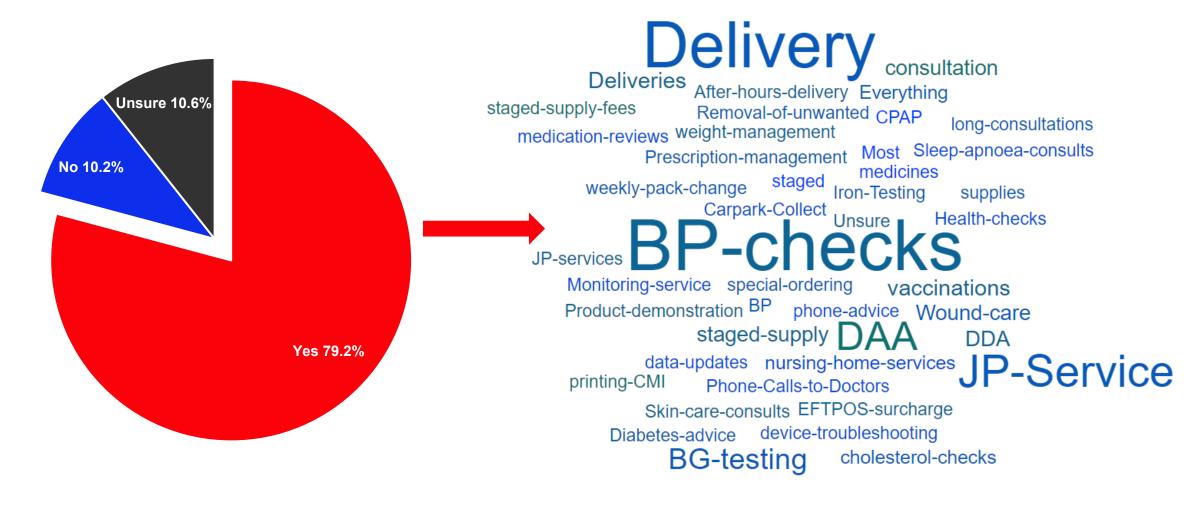
#### Which services are you considering adding?



Asked to decision makers only (n=45 responses specifying services)



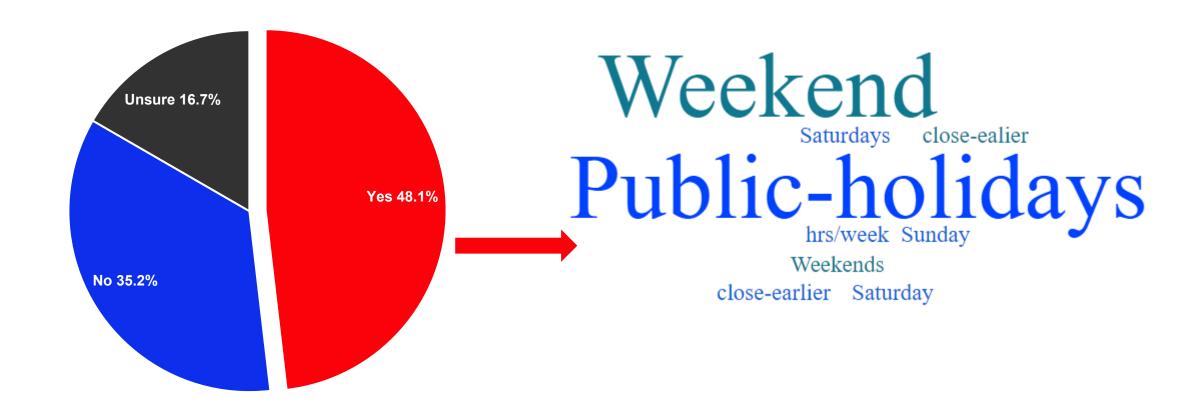
#### Which free services are you planning to charge for?



Asked to decision makers only (n=171 responses specifying services)



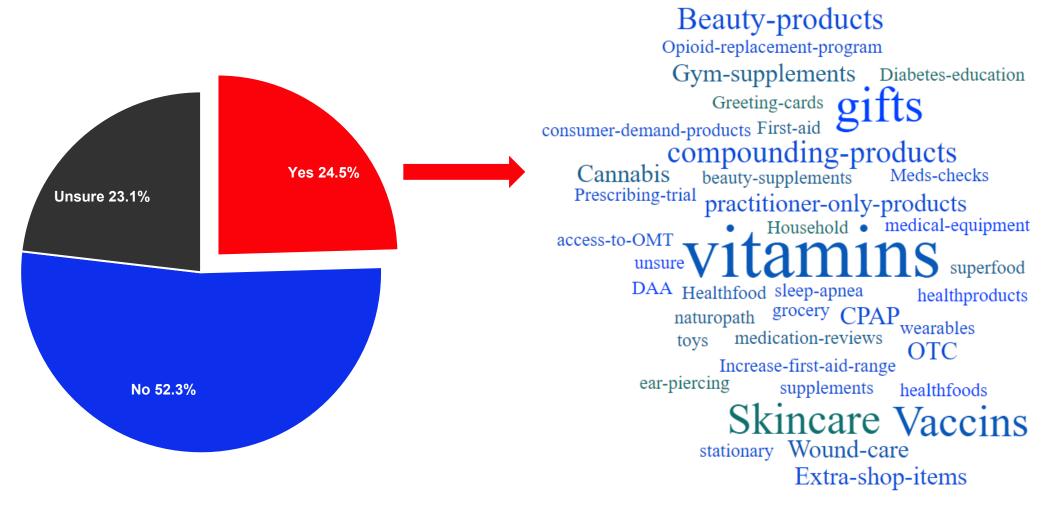
#### How many opening hours might you reduce?



Asked to decision makers only (n=103 responses specifying question)



#### What additional products/ category you might include?



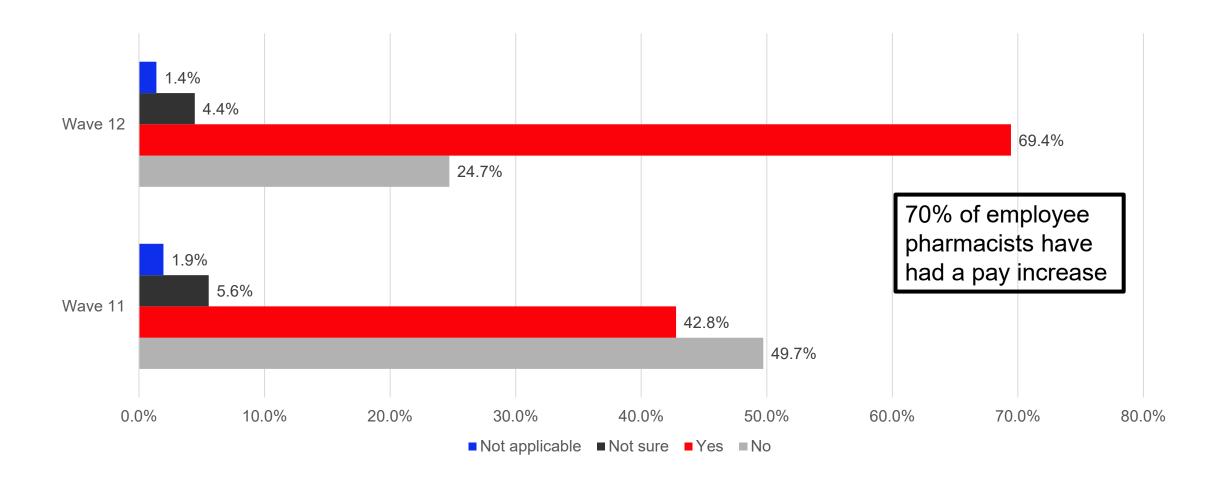
Asked to decision makers only (n=53 responses specifying question)



# Pharmacist remuneration Nov 2022

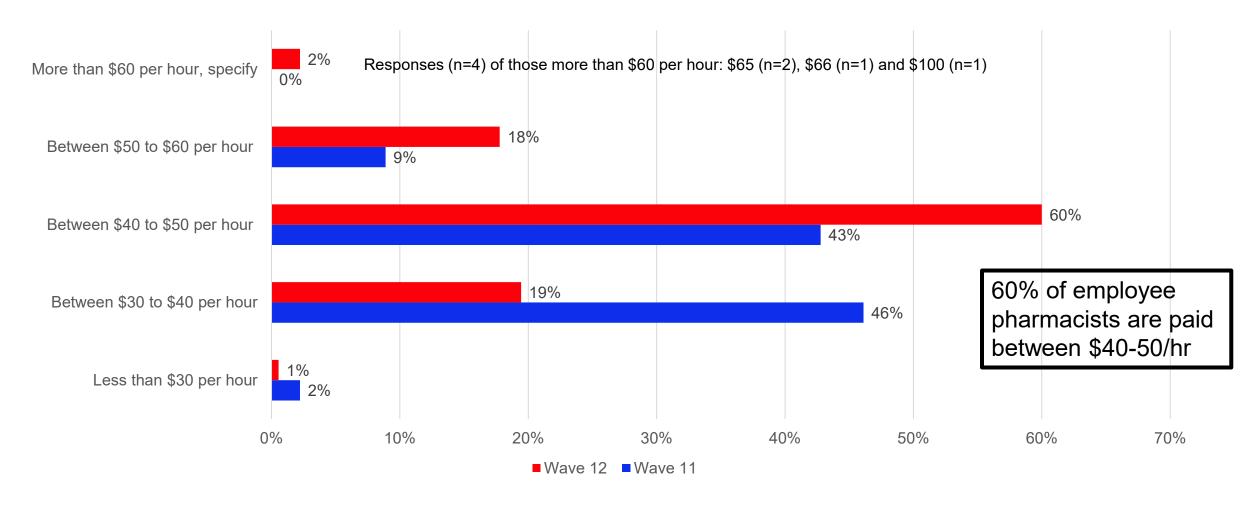


#### Changes in remuneration for employee pharmacists





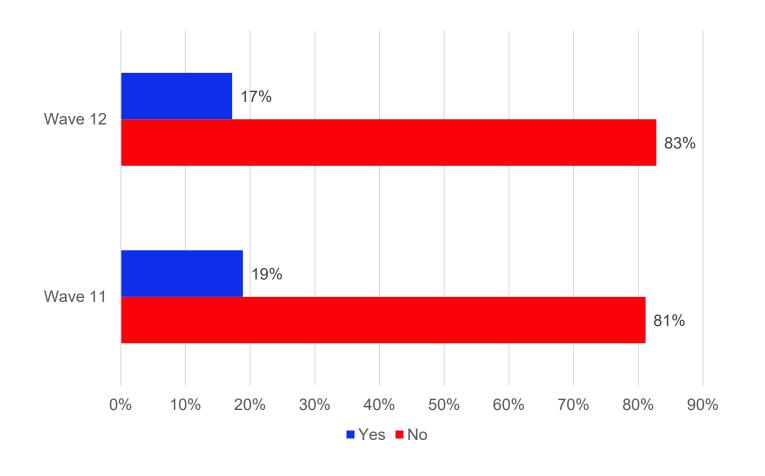
#### Average hourly rate for employee pharmacists



Only asked to owners/owners managers (N=180)



#### Professional services pharmacist remuneration



Main services provided

Vaccinations

MedsChecks, DAAs

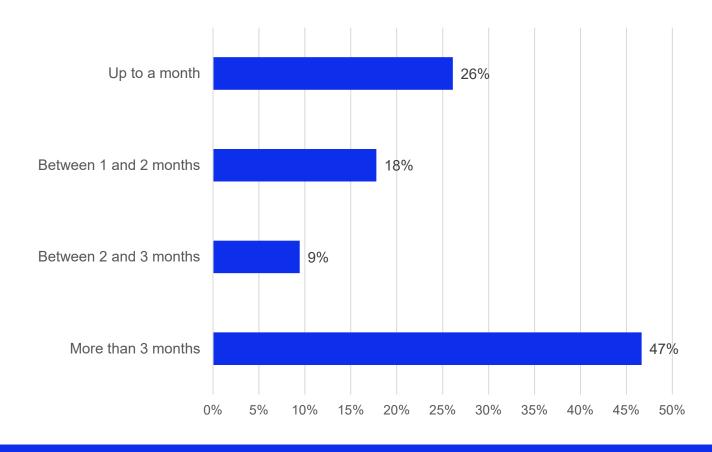
# Community pharmacy staff



# In the last 6 months have you had any difficulties in filling pharmacist positions?

# No 26% Yes 74%

#### How long has it taken to fill that position/s?



Asked to owners only (n=180)



#### What difficulties were experienced in finding staff?

Shortage of pharmacists

No applicants

No suitable candidates

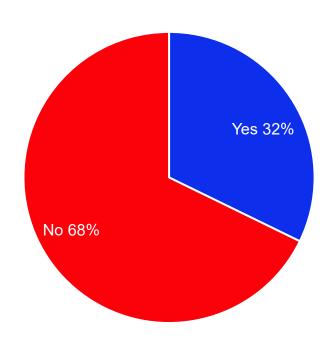
Expected wage too high

Pharmacists switching to hospital

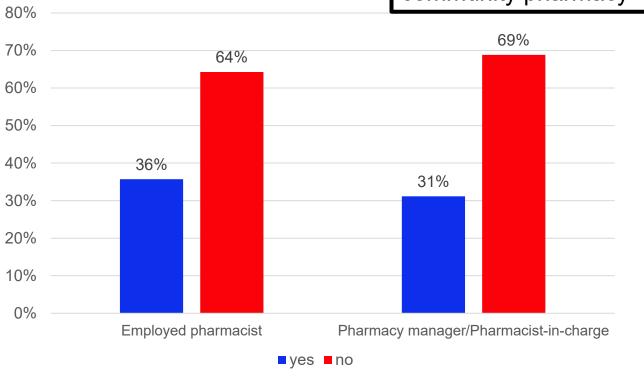
Asked to owners only (n=180)



Are you actively considering leaving community pharmacy employment?



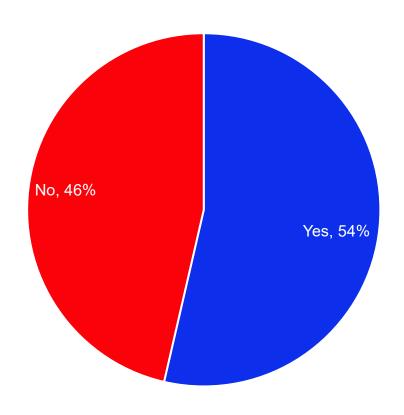
30% of employees are considering leaving community pharmacy



Asked to pharmacy managers/ Pharmacist-in-charge and employee pharmacist (n = 180)



# Do you feel that the role of pharmacy dispensary assistants/ technicians should involve more formal qualifications, and if so why?



More responsibility opportunities (dispensing)

Recognition (enhance career/ team) Increasing complexity of pharmacy industry (sensitive information)

Reduce errors and provide better (customer) services

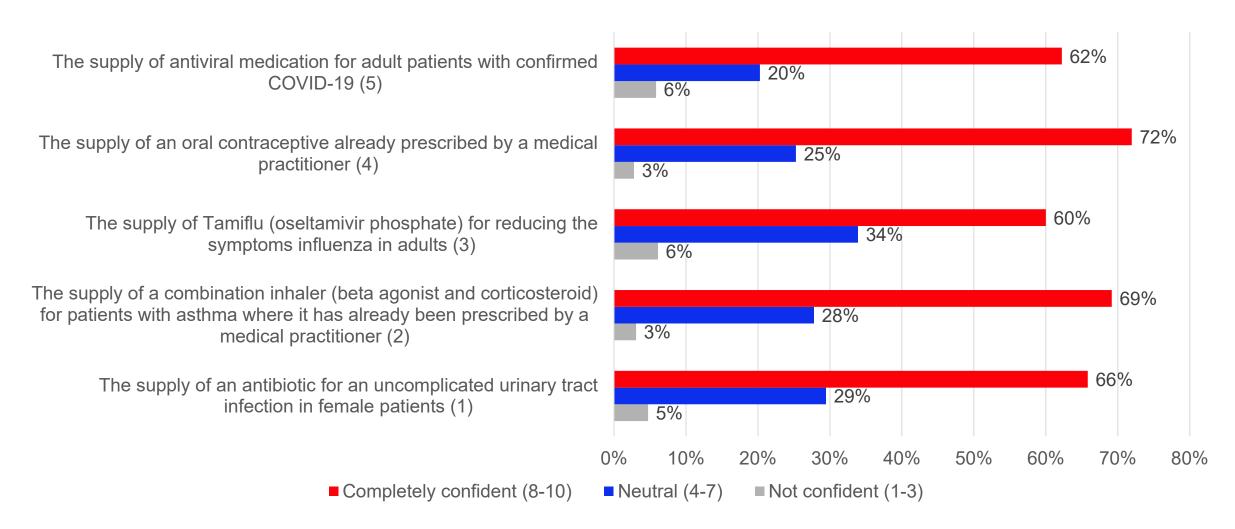
Ensuring basic knowledge and consistency



# Pharmacists' scope of practice

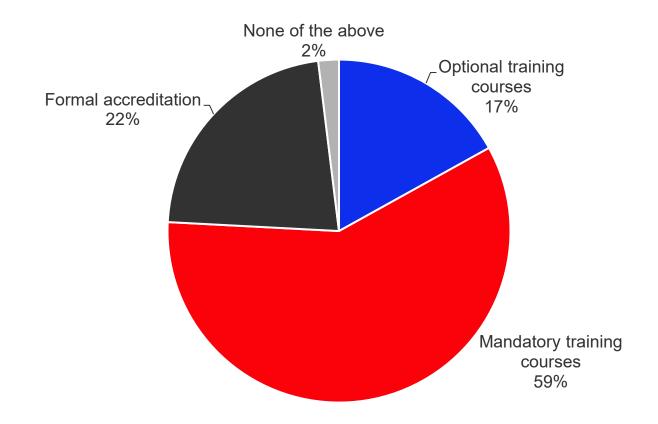


#### Level of confidence to provide medications to patients



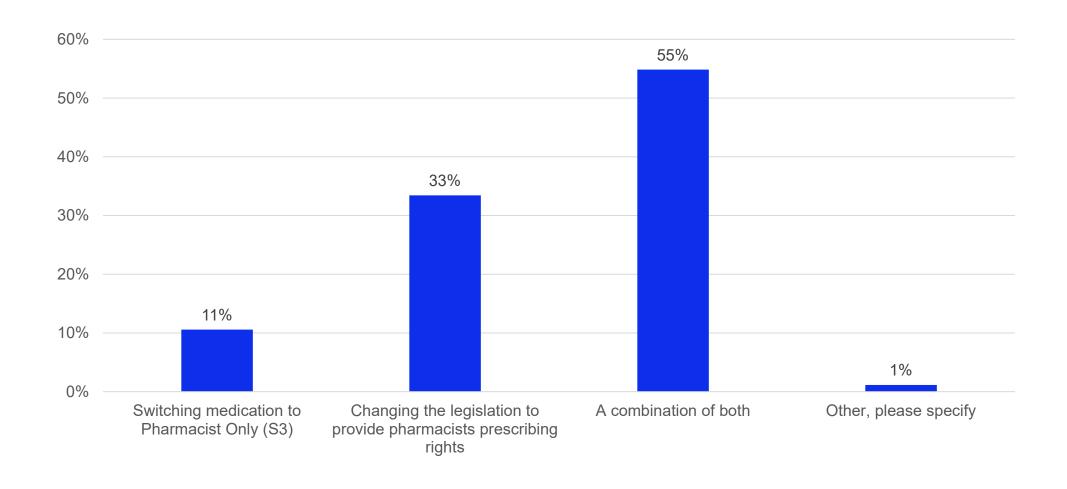


# The ability of pharmacists to practice in these areas should be accompanied by:





#### How best do you think the scenarios could be achieved?



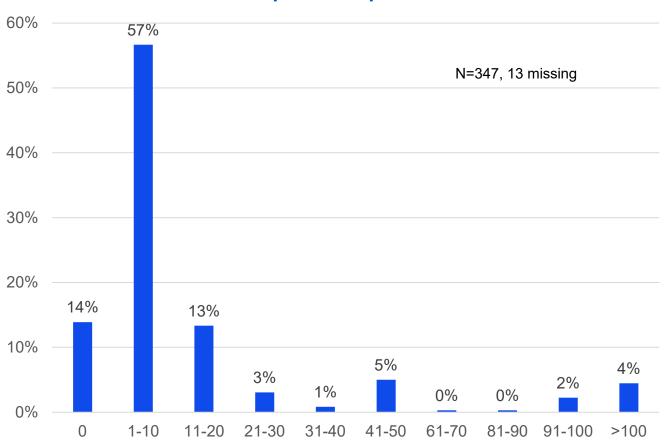


# Biosimilars

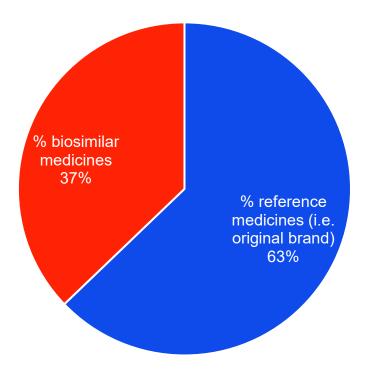


# In the last month how many prescriptions and what proportion were for reference and biosimilar biological medicines?

#### Number of prescriptions?



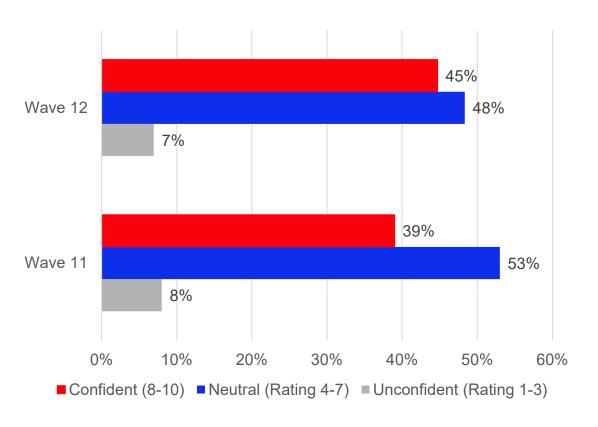
#### What proportion?



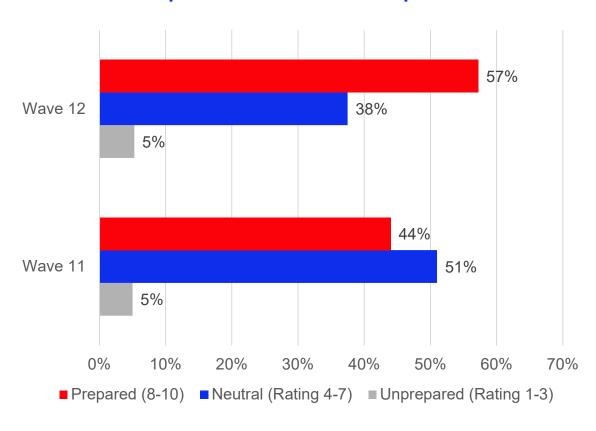
N=310, 50 missing

#### Confidence in substitution and preparedness to dispense biosimilars

#### Confidence in substitution



#### Preparedness to dispense





#### **Conclusions**

- The UTS Community Pharmacy Barometer was at the highest point ever in Nov 22, however by May 23 there was a 60% drop to the lowest
- 70% of pharmacies are expecting the value of their pharmacy will decrease (May 2023)
- Major changes envisaged as a result of 60-day dispensing:
  - Charging for currently free services
  - Reducing staff
  - Reducing opening hours
- In the year 2022, 70% of employee pharmacists have had a pay increase



#### Conclusions

- Approximately 40% of pharmacies are having to wait more than three months to find a suitable pharmacist
- 30% of employees are considering leaving community pharmacy
- Most pharmacists support an increase in scope of practice and generally feel confident and prepared, particularly in supply of
  - oral contraceptives already prescribed by a medical practitioner, and
  - · combination inhalers for patients with asthma who have already had a prescription.
- 81% of pharmacist support accreditation or mandatory requirements for training to expand their scope of practice

